$\frac{Full \, Spectrum}{Sanctuary \, 5 \, {\rm by \, Clearlight}^{\circ}}$





Features

Therapeutic Far Infrared Heaters

Clearlight's exclusive True Wave Far Infrared heaters are the only patented low EMF heaters on the market. True Wave combination carbon/ceramic low EMF / low ELF heaters surround you in healing infrared heat.

True Wave® Full Spectrum Heaters

Our full spectrum near, mid and far infrared heaters deliver over 20 times the power of the nearest leading competitor. Our patented heating system allows for the deepest penetration with peak performance for the best results.

Doctor Designed Recliner Bench

Relax in comfort in your sauna with our exclusive recliner or flat bench.

Italian Inspired Design & Glass Roof

The open feel and beautiful design of your Sanctuary sauna will compliment every room.

Beautiful Accent Lights

Energy efficient LED lights highlight the beauty of your sauna while providing gentle ambient lighting.

Charging & Audio Station

Charge your smart device inside the sauna and connect your favorite audio device with Bluetooth or the included MP3 jack.

Combination Door Handle/Tablet Cradle For Easy Media Viewing

Place your tablet on the door handle for easy viewing of your favorite shows or movies.

Exclusive Under Floor Foot Heater

All Clearlight Sanctuary Saunas include a heater underneath the wood floor to enhance your sauna session.

Built-in Ergonomic Backrest

Relax close to the soothing infrared heat against the Chiropractor designed built-in ergonomic backrest.



Enhanced Audio

Bluetooth and AUX inputs

listen to your audio devices.

Sound System



Digital Keypad Controls

Digital keypad controls makes it easy to connect and temperature, time, lights, heater intensity and reservation mode.



Your Sanctuary sauna comes upgraded with our therapeutic

Chromotherapy. Choose from

through all color tones.

one of twelve colors or auto-cycle

Chromotherapy

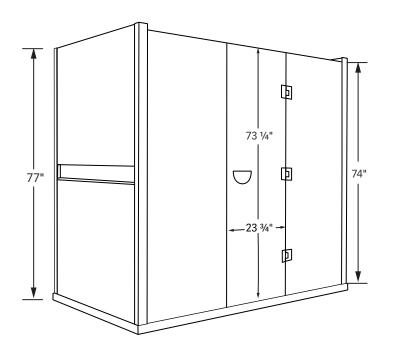


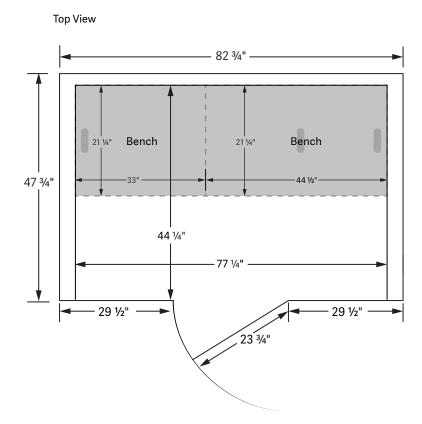
Smart Device Control (Optional)

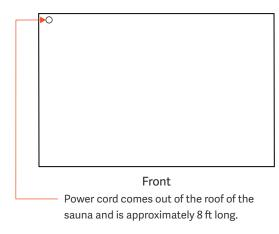
Log in from your smart device and remotely operate your sauna.

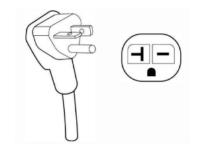


$\frac{Full \, Spectrum}{Sanctuary \, 5} \, {\rm by \, Clearlight}^{\circ}$









240V / 20Amp Electrical Required NEMA 6-20p

Clearlight®

Specifications

Construction Eco-Certified wood choices: Mahogany Exterior/Interior Basswood Exterior/Interior Tongue & Groove Construction Weight: 727 lbs	Exterior Width: 82 ¾" Depth: 47 ¾" Height: 77" Door: 23 ¾" x 73 ¼"	Interior Width: 77 ¾" Depth: 44 ¼" Height: 74" Adjustable Bench: 77 ¾" x 21 ¼" Bench Height: 20"	Heaters Four 500W True Wave® Carbon/Ceramic Far Infrared and Full Spectrum Heaters Power: 240V / 3,960W / 20A	Limited Lifetime Residential Warranty Cabinetry & Glass Electrical Heaters Controls	!!	Attention: Make sure largest panel can fit through all access points from location entrance to sauna set up location
--	---	--	--	--	----	---

Back

$\frac{Full \, Spectrum}{Sanctuary \, 5 \, {\rm by \, Clearlight}^{\circ}}$

Individual panel sizes laying flat in inches

Panel	Length	Width	Height
Roof	77 1⁄2	22 1⁄4	3
Floor	82 1⁄2	47 ¾	2 1⁄4
Left Side	74 ¾	47	2 3⁄4
Right Side	74 ¾	47	2 3⁄4
Back Wall	74	77 ¼	2
Front Wall	74	77 1⁄4	1/4

Electrical Wire Requirements:

20 Amp saunas are 12 AWG 240V -Single Phase / 3 wire: 2 x live/ 1 ground

!! Attention: Not Compatible with VRT

Additional Information

Recommended Clearance 4" all around if enclosing

Glass Roof W: 77 ½" D: 22 ½" H: 5mm

Bench Weight Limit 350 lbs per person

Add On

- Can't have both upgrade heater and Red Light simultaneously
- Not Compatible with VRT

Surface Requirements

Make sure sauna is placed on a level surface

Clearlight

© 2024 Clearlight®. All rights reserved.