Full Spectrum Sanctuary Retreat by Clearlight®





Features

Therapeutic Far Infrared Heaters

Clearlight's exclusive True Wave Far Infrared heaters are the only patented low EMF heaters on the market. True Wave combination carbon/ceramic low EMF / low ELF heaters surround you in healing infrared heat.

True Wave® Full Spectrum Heaters

Our full spectrum near, mid and far infrared heaters deliver over 20 times the power of the nearest leading competitor. Our patented heating system allows for the deepest penetration with peak performance for the best results.

Two Removable Benches


Relax in comfort with two removable 34 1/4" benches or remove the benches for easy wheelchair access.

Italian Inspired Design & Glass Roof

The open feel and beautiful design of your Sanctuary sauna will compliment every room.

Beautiful Accent Lights

Energy efficient LED lights highlight the beauty of your sauna while providing gentle ambient lighting.



Sound System

Bluetooth and AUX inputs makes it easy to connect and listen to your audio devices.



Digital Keypad Controls

temperature, time, lights, heater intensity and reservation mode.



Chromotherapy

Smart Device Control (Optional)

Log in from your smart device and remotely operate your sauna.



© 2024 Clearlight®. All rights reserved.

Digital keypad controls



Your Sanctuary sauna comes

upgraded with our therapeutic

Chromotherapy. Choose from

through all color tones.

one of twelve colors or auto-cycle

Charging & Audio Station

or the included MP3 jack.

purchasing.

Charge your smart device inside the sauna and

wood ramp for wheelchair access. The 36" wide door is taller for easy entry, and features a lower

designed to enhance accessibility when utilizing

removable benches. Please check national & local

requirements for accessibility compliance before

Wheelchair Accessibility Features Our sauna is equipped with a strong hemlock

keypad for convenient use, along with

wheelchair-friendly wood and steel handles

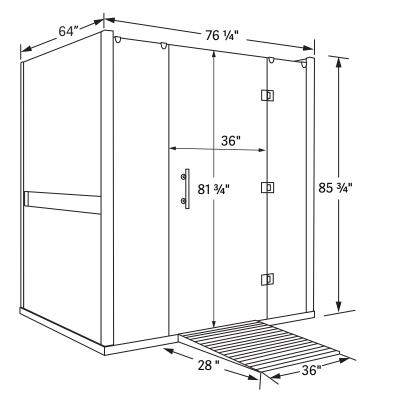
Exclusive Under Floor Foot Heater

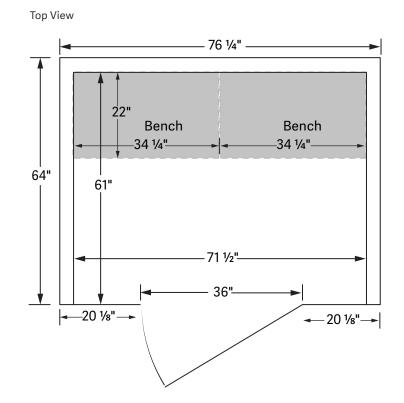
All Clearlight Sanctuary Saunas include a

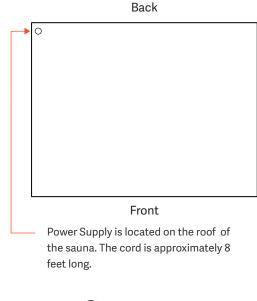
heater underneath the wood floor to enhance your sauna session.

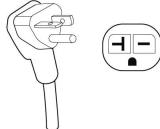
connect your favorite audio device with Bluetooth

Full Spectrum Sanctuary Retreat by Clearlight®









240V / 20 Amps Electrical Circuit Required NEMA 6-20p

Specifications

Construction Eco-Certified wood choices: Mahogany Exterior/Interior Basswood Exterior/Interior Tongue & Groove Construction Weight: 780 lbs	Exterior Interior Width: 76 ¼" Width: 71 ½" Depth: 64" Depth: 61" Height: 85 ¾" Height: 82 ¾" Door Opening: Two Benches: 34 ¼" x 22" 36" x 81 ¾" Bench Height: 20"	Ramp Width: 36" Depth: 28" Elevated Height: 2 ½" Bottom Height: ¼" Slope: 3.136°	Heaters True Wave® Carbon/Ceramic Far Infrared and Full Spectrum Heaters Power: 240V / 3,610W / 15.1A	Limited Lifetime Residential & 5 Year Commercial Warranty Cabinetry & Glass Electrical Heaters Controls	!!	Attention: Make sure largest panel can fit through all access points from location entrance to sauna set up location
---	--	--	--	--	----	---



© 2024 Clearlight[®]. All rights reserved.

Full Spectrum Sanctuary Retreat by Clearlight*

Individual panel sizes laying flat in inches

Panel	Length	Width	Height
Roof	33	72	3
Floor	64 1⁄2	76 ¾	2 1⁄4
Left Side	84	64 ¼	3 1⁄2
Right Side	84	64 1⁄4	3 1⁄2
Back Wall	84	71 ½	4 1⁄4

Electrical Wire Requirements:

20 amp saunas are 12 AWG Single Phase / 3 wire: 2 x live/ground - for 240v

> For specific recommendations on which wheelchairs are compatible with your Infrared Sauna, please reach out to your Clearlight Infrared Sauna Specialist.

We advise against using battery-operated wheelchairs inside the sauna, as the heat can affect the battery performance.

Additional Information

Recommended Clearance

4" all around if enclosing

Glass Roof W: 71 ½" D: 28 ½" H: 8mm

Bench Weight Limit 350 lbs per person

Add On

- Can't have both upgrade heater and Red Light simultaneously
- Not VRT compatible
- No Charging Cubby

Surface Requirements

Make sure sauna is placed on a level surface

Clearlight[®]

© 2024 Clearlight®. All rights reserved.

!!